Ordering information

120









High voltage pulse noise type : NAP series Low leakage current type : NAM series *A higher current rating EMI/EMC filter may be recommended in view of the other devices that could be connected in parallel with the power supply.

- ①Series name KLE: Euro Style I/O Terminals KLN: Barrier Blocks Style
- I/O Terminals ②Single output
- 3 Output wattage 4 Universal input (5) Output voltage (6) Option
- C : with Coating N2: Screw mounting

*Make sure necessary tests will be carried out on your end equipment with the power supply installed in accordance with any required EMC/EMI regulations.

MODEL	KLEA/KLNA120F-24	KLEA/KLNA120F-48
MAX OUTPUT WATTAGE[W]	120	120
DC OUTPUT	24V 5A	48V 2.5A

SPECIFICATIONS

	MODEL		KLEA/KLNA120F-24	KLEA/KLNA120F-48	
	VOLTAGE[V]		AC85 - 264 1 φ (Output derating is required) *9		
INPUT	CUDDENTIAL	ACIN 115V	1.2typ		
	CURRENT[A]	ACIN 230V	0.6typ		
	FREQUENCY[Hz]		50 / 60 (45 - 66)		
	EFFICIENCY[%]	ACIN 115V	86.5typ		
		ACIN 230V	88.0typ		
	DOWED FACTOR	ACIN 115V	0.98typ		
	POWER FACTOR	ACIN 230V	0.90typ		
	INRUSH CURRENT[A]	ACIN 115V	20typ (Io=100%)(at cold start Ta=25°C)		
		ACIN 230V	40typ (lo=100%)(at cold start Ta=25°C)		
	LEAKAGE CURRENT[mA]		0.45 / 0.75max (ACIN 100V / 240V 60Hz, Io=100%, According to IEC60950-1 and DEN-AN)		
	VOLTAGE[V]		24	48	
	CURRENT[A]		5	2.5	
	LINE REGULATION[n	nV] *2	96max (Io=30-100%) *8	192max (Io=30-100%) *8	
	LOAD REGULATION[mV] *2		150max (Io=30-100%) *8	300max (lo=30-100%) *8	
	_	0 to +70℃	150max	150max	
	RIPPLE[mVp-p] *3	-20 - 0℃	240max	240max	
		lo=0 - 30%	500max	650max	
		0 to +70°C	180max	180max	
OUTPUT	RIPPLE NOISE[mVp-p] *3	-20 - 0°C	300max	300max	
			500max	650max	
	TEMPERATURE REGULATION[mV]	0 to +70°C	240max	480max	
		-20 to +70°C	290max	600max	
	DRIFT[mV] *4		96max	192max	
	START-UP TIME[ms]		500typ (ACIN 115V, Io=100%)		
	HOLD-UP TIME[ms]		20typ (ACIN 115V, Io=100%)		
	OUTPUT VOLTAGE ADJUSTMENT RANGE[V]		21.60 to 26.40	43.20 to 52.80	
	OUTPUT VOLTAGE SETTING[V]		24.00 to 24.96	48.00 to 49.92	
PROTECTION	 		Works over 105% of rating and recovers automatically		
CIRCUIT AND			27.60 to 33.60	54.00 to 67.20	
OTHERS	DC OK LAMP		LED (Green)		
	INPUT-OUTPUT		AC3,000V 1minute, Cutoff current = 10mA, DC500V 50M Ω min (At Room Temperature)		
ISOLATION	INPUT-PE		AC2,000V 1minute, Cutoff current = 10mA, DC500V 50M Ω min (At Room Temperature)		
	OUTPUT-PE		AC500V 1minute, Cutoff current = 100mA, DC500V 50M Ω min (At Room Temperature)		
	OPERATING TEMP.,HUMID.AND ALTITUDE		-20 to +70°C (Required to Derating), 20 - 90%RH (Non condensing)		
ENVIRONMENT	STORAGE TEMP.,HUMID.AND ALTITUDE		-30 to +85°C, 20 - 90%RH (Non condensing)		
	VIBRATION *7		10 - 55Hz, 19.6m/s² (2G), 3minutes period, 60 minutes along Z axis (Non operating, mounted on DIN Rail)		
	IMPACT		196.1m/s² (20G), 11ms, once each X, Y and Z axis (Packing state)		
SAFETY AND	AGENCY APPROVALS UL60950-1, C-UL (CSA60950-1), EN60950-1, UL508, Complies with DEN-AN				
NOISE	CONDUCTED NOISE		Complies with FCC-B, VCCI-B, CISPR22-B, EN55011-B, EN55022-B		
REGULATIONS		ATOR	Complies with IEC61000-3-2 (Class A) *5		
OTHERS	CASE SIZE *6				
	WEIGHT		580g max		
	COOLING METHOD		Convection		
	,				

- The value is primary surge. The current of input surge to a built-in EMI/EMC *4
 Filter(0.2ms or less) is excluded.
 Please contact us about dynamic load and input response.
 This is the value that measured on measuring board with capacitor of 22 µF *5
 and 0.1 µF at 150mm from output terminal.

 Measured by 20MHz oscilloscope or Ripple-Noise meter (Equivalent to *7
 KEISOKU-GIRKN: RM103).
 Please refer to the instruction manual 2.5.
- Drift is the change in DC output for an eight hour period after a half-hour warm-up at 25°C, with the input voltage held constant at the rated input/output.

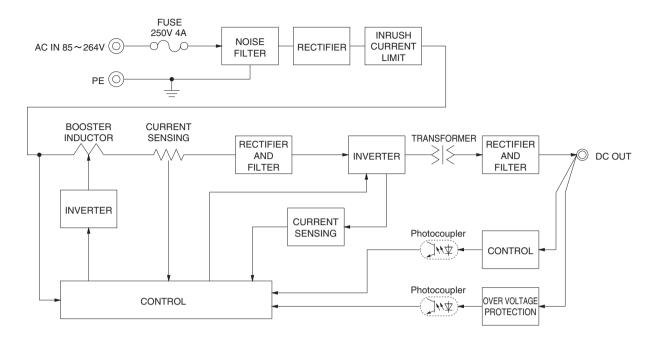
 Please contact us about another class.
- Case size contains neither the umbo.

 Only as standard mounting orientation (A). Refer to the instruction manual 4.1. If install other than standard mounting orientation (A), please fix the power supply for withstand the vibration and impact.
- Burst operation at 30% load or less. Please contact us about DC input voltage. To meet the specifications. Do not operate over-loaded condition.
- A sound may occur from power supply at light or peak loading.





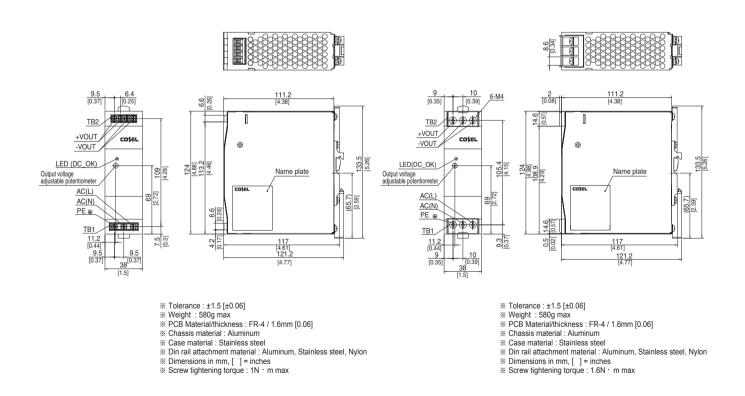
Block diagram



External view

<KLEA120F(Euro Style I/O Terminals)>

< KLNA120F(Barrier Blocks Style I/O Terminals)>



240









High voltage pulse noise type : NAP series Low leakage current type : NAM series *A higher current rating EMI/EMC filter may be recommended in view of the other devices that could be connected in parallel with the power supply.

- I/O Terminals
- ②Single output 3 Output wattage Universal input ⑤Output voltage
- ® Option C : with Coating N2: Screw mounting

*Make sure necessary tests will be carried out on your end equipment with the power supply installed in accordance with any required EMC/EMI regulations.

MODEL	KLEA/KLNA240F-24	KLEA/KLNA240F-48
MAX OUTPUT WATTAGE[W]	240	240
DC OUTPUT	24V 10A	48V 5A

SPECIFICATIONS

	MODEL		KLEA/KLNA240F-24	KLEA/KLNA240F-48	
INPUT	VOLTAGE[V]		AC85 - 264 1 \$\phi\$ (Output derating is required) *8		
	OUDDENITIAN	ACIN 115V	2.4typ		
	CURRENT[A]	ACIN 230V			
	FREQUENCY[Hz]		50 / 60 (45 - 66)		
	EFFICIENCY[0/]	ACIN 115V	88typ		
	EFFICIENCY[%]	ACIN 230V	90typ		
	POWER FACTOR	ACIN 115V	0.98typ		
		ACIN 230V	0.90typ		
	INRUSH CURRENT[A]	ACIN 115V	20typ (Io=100%)(at cold start Ta=25°C)		
	*1 ACIN 230V		40typ (Io=100%)(at cold start Ta=25°C)		
	LEAKAGE CURRENT[mA]		0.45 / 0.75max (ACIN 100V / 240V 60Hz, lo=100%, According to IEC60950-1 and DEN-AN)		
	VOLTAGE[V]		24	48	
	CURRENT[A]		10	5	
	LINE REGULATION[mV] *2		96max	192max	
	LOAD REGULATION[mV] *2	150max	300max	
	DIDDI FfV1 40	0 to +70°C	150max	150max	
	RIPPLE[mVp-p] *3	-20 - 0°C	240max	240max	
	DIDDLE NOIGETV1 40	0 to +70°C	180max	180max	
OUTPUT	RIPPLE NOISE[mVp-p] *3	-20 - 0°C	300max	300max	
	TEMPEDATURE RECUI ATION()(I	0 to +70°C	240max	480max	
	TEMPERATURE REGULATION[mV]	-20 to +70°C	290max	600max	
	DRIFT[mV]	*4	96max	192max	
	START-UP TIME[ms]		500typ (ACIN 115V, Io=100%)		
	HOLD-UP TIME[ms]		20typ (ACIN 115V, Io=100%)		
	OUTPUT VOLTAGE ADJUSTMENT RANGE[V]		21.60 to 26.40	43.20 to 52.80	
	OUTPUT VOLTAGE SETTING[V]		24.00 to 24.96	48.00 to 49.92	
PROTECTION	OVERCURRENT PROTECTION		Works over 105% of rating and recovers automatically		
CIRCUIT AND	OVERVOLTAGE PROTE	CTION[V]	27.60 to 33.60	54.00 to 67.20	
OTHERS	DC_OK LAMP		LED (Green)		
	INPUT-OUTPUT		AC3,000V 1minute, Cutoff current = 10mA, DC500V 50M Ω min (At Room Temperature)		
ISOLATION	INPUT-PE		AC2,000V 1minute, Cutoff current = 10mA, DC500V 50MΩ min (At Room Temperature)		
	OUTPUT-PE		AC500V 1minute, Cutoff current = 100mA, DC500V 50MΩ min (At Room Temperature)		
	OPERATING TEMP.,HUMID.AND ALTITUDE		-20 to +70°C (Required to Derating), 20 - 90%RH (Non condensing)		
ENVIRONMENT	STORAGE TEMP., HUMID. AND ALTITUDE		-30 to +85°C, 20 - 90%RH (Non condensing)		
	VIBRATION *7		· · · · · · · · · · · · · · · · · · ·		
	IMPACT		196.1m/s² (20G), 11ms, once each X, Y and Z axis (Packing state)		
SAFETY AND	AGENCY APPROVAL	S	UL60950-1, C-UL (CSA60950-1), EN60950-1, UL508, Complies with DEN-AN		
NOISE	CONDUCTED NOISE		Complies with FCC-B, VCCI-B, CISPR22-B, EN55011-B, EN55022-B		
REGULATIONS	HARMONIC ATTENUA	ATOR	Complies with IEC61000-3-2 (Class A) *5		
OTHERS	CASE SIZE *6		50×124×117mm (W×H×D) [1.97×4.88×4.61 inches]		
	WEIGHT		750g max		
	COOLING METHOD		Convection		

- The value is primary surge. The current of input surge to a built-in EMI/EMC *4
 Filter(0.2ms or less) is excluded.
 Please contact us about dynamic load and input response.
 This is the value that measured on measuring board with capacitor of 22 µF *5
 and 0.1 µF at 150mm from output terminal.

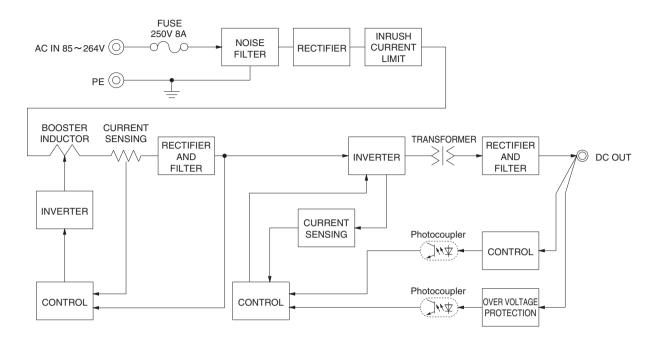
 Measured by 20MHz oscilloscope or Ripple-Noise meter (Equivalent to *7
 KEISOKU-GIRKN: RM103).
 Please refer to the instruction manual 2.5.
- Drift is the change in DC output for an eight hour period after a half-hour warm-up at 25 °C, with the input voltage held constant at the rated input/output.
- Please contact us about another class.
- Case size contains neither the umbo.

 Only as standard mounting orientation (A). Refer to the instruction manual 4.1. If install other than standard mounting orientation (A), please fix the power supply for withstand the vibration and impact.
- Please contact us about DC input voltage.

 To meet the specifications. Do not operate over-loaded condition. A sound may occur from power supply at light or peak loading.



Block diagram



External view

<KLEA240F(Euro Style I/O Terminals)>

< KLNA240F(Barrier Blocks Style I/O Terminals)>

